
## **Bridge: Winning Ways to Play Your Cards**

Bridge is a classic card game that has been enjoyed by people of all ages for centuries. It is a game of strategy, skill, and communication, and it can be a great way to spend an evening with friends or family.

If you're new to bridge, or if you're looking to improve your game, this article will provide you with some tips and tricks that can help you win more often.



#### **Bridge: Winning Ways to Play Your Cards**

by Christopher Paolini

★★★★★ 4.6 out of 5
Language : English
File size : 3725 KB
Text-to-Speech : Enabled
Screen Reader : Supported
Enhanced typesetting : Enabled
Print length : 192 pages



#### The Basics of Bridge

Bridge is a trick-taking game that is played with four players in two partnerships. The goal of the game is to be the first partnership to reach 100 points. Points are scored by taking tricks, which are sets of four cards, one from each player.

The game is played with a standard deck of 52 cards. The cards are ranked from highest to lowest: A, K, Q, J, 10, 9, 8, 7, 6, 5, 4, 3, 2.

The game begins with each player being dealt 13 cards. The player to the left of the dealer then leads by playing any card from their hand. The other players must then play a card of the same suit if they have one. If they do not have a card of the same suit, they can play any card they want.

The highest card of the suit that was led wins the trick. The player who wins the trick then leads the next card.

### **Bidding**

Before the first trick is played, the players engage in a bidding process. The bidding starts with the player to the left of the dealer and proceeds clockwise around the table. Each player can bid a number of tricks that they think they can take, or they can pass.

The highest bid becomes the contract. The partnership that made the contract must then take at least the number of tricks that they bid. If they fail to do so, they lose the game.

### **Playing the Cards**

Once the bidding is complete, the players begin playing the cards. The player who won the bid leads the first trick.

The other players must then follow suit if they can. If they cannot, they can play any card they want.

The highest card of the suit that was led wins the trick. The player who wins the trick then leads the next card.

The game continues until one partnership reaches 100 points.

### **Tips for Winning**

Here are some tips that can help you win more games of bridge:

- Learn the basics of the game. This will give you a solid foundation on which to build your skills.
- Practice regularly. The more you practice, the better you will become at the game.
- Play with different partners. This will help you learn different styles of play and improve your communication skills.
- Pay attention to your opponents. This will help you learn their bidding and playing patterns.
- Don't be afraid to ask for help. There are many resources available to help you learn how to play bridge.

Bridge is a challenging and rewarding game that can be enjoyed by people of all ages. With a little practice, you can improve your skills and start winning more games.




### **Bridge: Winning Ways to Play Your Cards**

by Christopher Paolini


★★★★★ 4.6 out of 5
Language : English
File size : 3725 KB
Text-to-Speech : Enabled
Screen Reader : Supported
Enhanced typesetting : Enabled
Print length : 192 pages





# Wildcard Warcross by Marie Lu: The Ultimate Guide to the Thrilling Sci-Fi Novel

Wildcard Warcross, the debut novel by acclaimed sci-fi writer Marie Lu, burst onto the literary scene in 2017, captivating readers with its immersive...



# Mountaineering Madness: The Deadly Race to Summit the Himalayas

The Himalayas, towering over the northern borders of India and Nepal, have long captivated the imaginations of mountaineers worldwide. For centuries, these majestic peaks...